Grant County Fair 916 E. Elm Street, Suite B Lancaster, WI 53813 (608) 723-2135

# Grant County Junior Fair Livestock Auction Advisory Committee



Ryan Weigel Chair- Dairy Producers Rep. 434-4109

Linda Anderson Vice Chair - Goat Producers Rep. 348-6843

Jill Drinkwater Secretary- Sheep Superintendent 723-7812

Joe Mumm Grant County Fair Rep. 732-6250

Kelsi Retallick Beef Producers Rep. 778-7748

Arin Crooks Beef Superintendent 516-5965

Troy Noble Dairy Superintendent 348-6852

Mary Kirschbaum Goat Superintendent 988-4249

Scott Kramer Rabbit/Poultry Producer Rep. 558-8641

Pam Frank Rabbit/Poultry Superintendent 854-2900

Colton Vondra Sheep Producers Rep. 778-8601

Alicia Prill-Adams Swine Producers Rep. 348-6982

Ryan Ingersoll Swine Superintendent 744-2496

Tiffany Henry FFA Advisor Rep. 763-2161

Amanda Cauffman 4-H Adult Leaders Rep. 994-2177

Vacant FFA Member Rep.

Vacant 4-H Member Rep.

Tim Slack Auctioneer Rep. 723-4020

Charisse Orth Extension Rep. 723-2125

DATE: April 10, 2024

TO: Potential Grant County Fair Dairy Exhibitors

FROM: Ryan Weigel, Livestock Auction Advisory Committee Chair and

Charisse Orth, 4-H Program Educator

RE: Dairy Identification for Grant County Fair Sale of Cheese

The Grant County Livestock Auction Committee will be offering the sale of cheese by dairy exhibitors at the Grant County Junior Fair Livestock Auction (GCFJLA). Changes to the selection process for selling a lot of cheese have been approved by the Auction Committee and Fair Board. Following is a summary of these requirements used to select dairy cheese lots:

Failure to complete any of the following will result in forfeiture of selling cheese in the GCJFLA.

- Members may identify under their immediate family and up to 6 dairy animals per member. Information needed for the Dairy ID Form - Breed, Birthdate, and RFID Tag number for each animal.
- Grant County Junior Fair Livestock Auction Consignment Sheet must be submitted with exhibitor entries prior to the due date.
- All dairy exhibitors wishing to sell cheese at the Grant County Fair must be YQCA (Youth for the Quality Care of Animals) certified. More information on the YQCA program is enclosed.
- All members who sell cheese must show in their respective age showmanship class.
- Members who are given the opportunity to sell cheese must put together their own cheese lot prior to the auction. Cheese lot is to include a minimum of 5 lbs. of cheese (or more if you so choose) and be presented in a professional manner.

Dairy exhibitors are required to pre-identify their dairy animal(s) in order to be eligible to sell. If you are interested in becoming eligible to sell dairy cheese at the 2024 Grant County Fair, please complete the enclosed identification form and return to the Grant County Extension Office by 4:00 pm on May 1, 2024. The form is also available online at:

grant.extension.wisc.edu.

Options to submit your ID forms:

- Mail them into the Grant County Extension Office, postmarked by May 1.
   Grant County Extension Office: 916 E. Elm St., Suite A, Lancaster WI 53813
- Take a clear, legible picture or scan of your ID form and e-mail them in by 4:00 pm on May 1 to jenny.dixon@wisc.edu.
- Drop them off to the Grant County Extension Office by 4:00 pm on May 1.

-over-

Dairy exhibitors selling cheese will be required to be YQCA (Youth for the Quality Care of Animals) certified. Enclosed you will find more information on the YQCA program. A copy of your YQCA certificate must be submitted to the Extension Office or Fair Office. No YQCA certificates will be accepted after 4:00 pm on July 26.

Earning the opportunity to sell a lot of cheese at the GCJFLA will be completed in the following order:

The Dairy Cattle Department is allotted 20 lots in the cheese sale. It is the goal of the sale committee to fill all 20 lots and give more opportunities to more exhibitors. In recent years, the Dairy department has filled no more than  $\frac{1}{2}$  of their allotment.

- All current identification forms, deadlines, limits will remain the same and must be adhered to, to sell cheese.
- Exhibitors that meet all requirements set forth by the fair premium book and that have qualified cattle at the fair will be eligible for an opportunity to sell cheese at the Youth Livestock Auction.
- Each animal that was properly identified, entered and shown at the Grant County Fair are eligible to sell cheese and earn an entry into a random drawing for the opportunity to sell cheese. Exhibitors may earn up to 6 opportunities solely by entry and exhibition.
- ◆ Breed Senior and Junior Champions (if properly entered) will earn two additional entries to enter. Breeds include: Ayrshire, Brown Swiss, Guernsey, Holstein, Jersey, Milking Shorthorn, Any Other Breed
- Any Showmanship winners and all participants in the Fitting Contest (if properly entered) will each earn an additional entry.
- No exhibitor will sell more than one cheese lot per year. If an exhibitor is selected more than once in the random drawing, that duplicate selection will be discarded and a new name will be drawn. Drawing order is the sale order and ticket will have the exhibitor name and choice of animal on it.
- Any high school graduate exhibitor that has shown in at least three consecutive Grant County Junior Fair shows and has not previously sold in the Grant County Junior Fair Livestock Auction, will be given the opportunity to sell (if properly entered and eligible) a lot of cheese at the Grant County Junior Fair Livestock Auction.
- An animal may earn an exhibitor the opportunity to sell in multiple years.

Check out the Grant County Fair Book for complete rules and requirements to exhibit at the fair. The Grant County Fair Book can be found online at <a href="https://funonforty.co.grant.wi.gov/">https://funonforty.co.grant.wi.gov/</a>. If you have any questions call the Grant County Fair Office at 608-723-2135 or the Grant County Extension Office at 608-723-2125.

### **Enclosures**

# 2024 Grant County Fair Identification Form - Dairy

Due to the Grant County Extension Office: May 1, 2024 by 4:00 pm

Limit: 6 animals per member / Members may id under their immediate family and up to 6 dairy animals per member.

Use additional forms if needed.

Family Last Name:			Phone #:		
Mailing Address:			City:	Zip:	
		ge <u>Grad</u>	Name of 4-H Club / FF	Name of 4-H Club / FFA Chapter / Organization	
Name of Parents or Guardians to be printed in fair sale parts where animals are housed:					
			Grant County Fairgrounds Premis		
<u>Dairy Breed</u> <u>Animal Birth Date</u>			<u>RFID Tag #</u> (example: 840 111 111 222 333)		

# **Checklist**

## **Department 1 Dairy**

Forms needed to show a dairy animal at the Grant County Fair

- 1. Junior Class Entry Form
- 2. Animal ID & Vet Check Information Sheet Bring with you to the fair
- 3. All exhibitors who plan to stay overnight must register by completing the <u>Registration Form for an Overnight</u>
  <u>Pass</u>

Forms needed to participate in the cheese sale at the livestock auction

Exhibitors will be selected at the Grant County Fair but if you would like to be considered for this selection make sure you have completed the forms below. Due to Hybrid Livestock Auction, proper sale pictures of you and your animal together will be taken at the Grant County Fair. These will also be used as the buyer's appreciation pictures.

- 1. Junior Class Entry Form
- 2. **Dairy Identification Forms** can be found at Grant County Extension website https://grant.extension.wisc.edu/ or call the office at 608-723-2125

(Deadline 4:00pm on May 1, 2024)

- 3. Consignment Sheet
- 4. Animal ID & Vet Check Information Sheet Bring with you to the fair
- 5. YQCA Certificate yqcaprogram.org is the website to get certified to sell

Youth must be YQCA certified and a copy of your YQCA Certificate must be turned in with your entry by the Fair entry deadline of July 26. No YQCA certificates will be accepted after 4:00pm on July 26, 2024.

#### **REMEMBER:**

- 1. No exhibitor may enter both open and junior class
- 2. Exhibitors must have completed 4th grade prior to fair to sell in the Livestock Auction
- 3. Exhibitors may not sell at more than 2 fairs after their scheduled high school graduation
- 4. Members may only exhibit in the department in which they carry a project
- 5. Members exhibiting livestock, including dairy, must upon request be able to show that animals exhibited have been cared for by the exhibitor for a period of at least 3 months previous to the fair
- 6. Livestock exhibitors shall have a copy of the required health certificates or test reports for inspection by the department at the fair

Swine – 30 day health papers

Dairy – registration paperwork if showing in registered classes

Poultry – testing paperwork

Goats – registration paperwork if showing in registered classes

- 7. Look at the department and have the proper paperwork done including animal identification deadlines, YQCA certificates, and registration forms
- 8. Be sure to check out the current Fair Book for rules that may apply to your exhibit at <a href="https://funonforty.co.grant.wi.gov/">https://funonforty.co.grant.wi.gov/</a>

# **YQCA** Information



The Livestock Auction Committee has confirmed their requirements to sell an animal in the Grant County Fair Jr. Livestock Auction, Saturday of the Fair. Again, this year **ALL swine exhibitors showing or selling** and **all market exhibitors wishing to sell any other species in the auction** must be YQCA certified. A copy of your YQCA certificate must be turned in to the office prior to fair entry deadline in July.


This interactive program provides youth a number of options for an annual quality assurance certification. YQCA was created for youth in the Beef, Dairy, Goat, Poultry, Rabbit, Sheep, and Swine projects. This program gives families more flexibility in acquiring this much needed information which trains youth in improving the care of food animals and promoting a higher level of consumer food safety. The livestock industry and businesses are constantly striving for high quality, wholesome products; therefore, youth in food animal projects should assist in this effort.

- Online Training (\$12.00/youth) This type of training is at your own pace. <a href="yqcaprogram.org/">yqcaprogram.org/</a>
- In-Person Training (\$3.00/youth) Online registration is still required. If low registration, training may be cancelled. Make sure to register by the deadline listed. In-person trainings are scheduled for:
  - April 28 at 3:00 pm, South Room at the Youth & Ag Center, Lancaster—pre-register by April 25
  - Youth can attend other counties/trainings that are listed on the online registration system.

Once you have registered and completed the course, you will log back into your YQCA account and download a certificate. You must turn your certificate into the office at anytime before fair entry deadline in July.


You can download and email the certificate attachment to jenny.dixon@wisc.edu or print it out and mail or drop off at the Grant County Extension Office.





# Application Instructions for Allflex Electronic Identification Ear Tags

Apply Allflex Electronic ID Tags with the Red Universal Total Tagger. Use the red blunt pin and remove the black insert from the base of the jaws.



1. To load, depress spring clip and insert the female EID tag. Ensure that the raised portion of the tag, which encloses the transponder chip, is placed in the open portion of the jaws.



2. Slip the male tag completely onto the blunt applicator pin. Squeeze the jaws together lightly to ensure the male shaft is in line with the female.



3. Dip the jaws of the applicator holding the tag into an antiseptic or disinfectant solution.





# Recommended EID Tag Placement

Application site must be free of foreign debris prior to placement of tags on the animal. Review application instruction prior to tagging.

IMPORTANT: Caution, "Free Air Space" is critical for proper healing and retention. Inspect placement after tagging to ensure there is sufficient space between ear and EID tag.

### FOR CATTLE

- 1. The EID tag should be placed in the middle of the ear between the two cartilage ribs close to the head.
- 2. The female portion of the tag should be on the inside of the ear with EID tag application. Note that this is a thicker part of the ear. Application may be more difficult than when applying a visual tag.

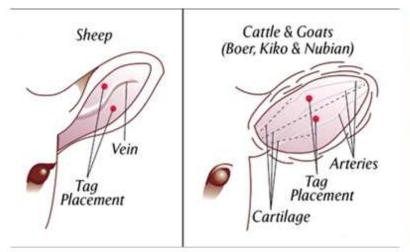
### **FOR SWINE**

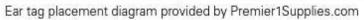
- 1. Place the EID tag in the middle or thicker part of the ear
- 2. The male tag should be on the outside of the ear and the female (or EID tag) should be placed on the inside of the ear. Tag retention is improved when male tag lays flush against the back side of the ear.

IMPORTANT: Tag application may vary based on breed type and ear size.

# **FOR SHEEP**

- 1. Place the EID tag in between the cartilage ribs of the ear, near the first quarter of the ear (closest to the head)
- 2. The female portion of the tag should be placed on the inside of the ear.







Ear tag placement example - cattle.